

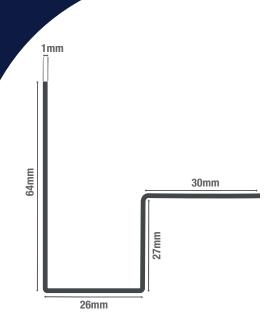
WALL END TRIMFibre Cement Trim

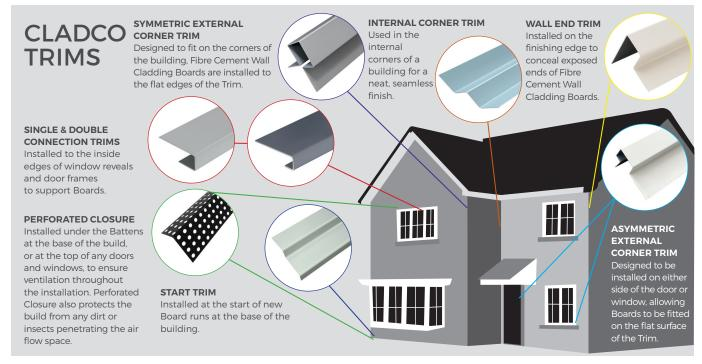
Wall End Profile Trims are used where a Wall Cladding project meets an adjoining property, for example on semi-detached buildings, or where the Wall Cladding Boards finish on a corner.

Wall End Trims are manufactured to suit 50mm battens. To customise your Wall End Profile Trims, please contact us with the dimensions of your battens for a bespoke size.


Complete your Cladco Fibre Cement Wall Cladding project with Wall End Profile Trims, available in matching Fibre Cement Cladding colours to blend in with your existing design.

Wall End Profile Trims are manufactured from high-quality aluminium for corrosion resistance, and are profiled to specification based upon the size of your Wall Cladding battens.





SPECIFICATIONS	
Length	3 metres
Thickness	lmm
Weight (approx)	1.53kg



PLEASE NOTE - Images are used for illustration purposes only, actual item may vary slightly from the image supplied.











